

# **BIONIQ SQUARE ADJUSTABLE RECESSED**

A35359	<b>-</b> .	-	-
base number	Color	Finishes	Finishes
	Temperature	(Diamond)	(Triangle)

1.To build a product code in our configurator select the specify button on the base model # product page

2. To build a manual product code on this datasheet choose from the options listed below in blue font and add the suffix to the base model #

#### **GENERAL**

Series: Bioniq	
Subseries: Bioniq Square Adjustable	
Brand: Prolicht	
Division: Architectural	
Mounting Type: Recessed	
Mounting Location: Ceiling	
Subcategory: Downlight	

Subcategory: Downlight  PHYSICAL  Shape: Square  Length (mm): 119  Length (in): 4 11/1/15  Width (mm): 119  Width (in): 4 11/1/16  Depth (mm): 132  Depth (in): 5 1/1/16  Ceiling Thickness (mm): 10 / 12.5 / 15  Ceiling Thickness (in): 3/8 or 1/2 or 9/16  Min. Recessing Depth (mm): 200  Min. Recessing Depth (in): 7 1/1/8  Light Distribution: Adjustable / Downlight  Weight (kg): 0.544  Weight (lbs): 1.2  Fixture Finish: SSR / BKV / CWI / CRY / HAB / UFT / ITA / RUA / FTG / MYG	Mounting Type: Recessed
PHYSICAL  Shape: Square  Length (mm): 119  Length (in): 4 <sup>11</sup> / <sub>15</sub> Width (mm): 119  Width (in): 4 <sup>11</sup> / <sub>16</sub> Depth (mm): 132  Depth (in): 5 <sup>3</sup> / <sub>16</sub> Ceiling Thickness (mm): 10 / 12.5 / 15  Ceiling Thickness (in): 3/8 or 1/2 or 9/16  Min. Recessing Depth (mm): 200  Min. Recessing Depth (in): 7 <sup>7</sup> / <sub>8</sub> Light Distribution: Adjustable / Downlight  Weight (kg): 0.544  Weight (lbs): 1.2  Fixture Finish: SSR / BKV / CWI / CRY / HAB / UFT / ITA / RUA / FTG / MYG	Mounting Location: Ceiling
Shape: Square  Length (mm): 119  Length (in): $4^{11}/_{16}$ Width (mm): 119  Width (in): $4^{11}/_{16}$ Depth (mm): 132  Depth (in): $5^{3}/_{16}$ Ceiling Thickness (mm): $10 / 12.5 / 15$ Ceiling Thickness (in): $3/8$ or $1/2$ or $9/16$ Min. Recessing Depth (mm): 200  Min. Recessing Depth (in): $7^{7}/_{8}$ Light Distribution: Adjustable / Downlight  Weight (kg): $0.544$ Weight (lbs): $1.2$ Fixture Finish: SSR / BKV / CWI / CRY / HAB / UFT / ITA / RUA / FTG / MYG	Subcategory: Downlight
Length (mm): 119  Length (in): 4 <sup>11</sup> / <sub>16</sub> Width (mm): 119  Width (in): 4 <sup>11</sup> / <sub>16</sub> Depth (in): 132  Depth (in): 5 <sup>3</sup> / <sub>16</sub> Ceiling Thickness (mm): 10 / 12.5 / 15  Ceiling Thickness (in): 3/8 or 1/2 or 9/16  Min. Recessing Depth (in): 7 <sup>7</sup> / <sub>8</sub> Light Distribution: Adjustable / Downlight  Weight (kg): 0.544  Weight (lbs): 1.2  Fixture Finish: SSR / BKV / CWI / CRY / HAB / UFT / ITA / RUA / FTG / MYG	PHYSICAL
Length (in): 4 $^{11}$ / <sub>16</sub> Width (in): 119  Width (in): 4 $^{11}$ / <sub>16</sub> Depth (ini): 132  Depth (ini): 5 $^{3}$ / <sub>16</sub> Ceiling Thickness (ini): 3/8 or 1/2 or 9/16  Min. Recessing Depth (ini): 7 $^{7}$ / <sub>8</sub> Light Distribution: Adjustable / Downlight  Weight (kg): 0.544  Weight (lbs): 1.2  Fixture Finish: SSR / BKV / CWI / CRY / HAB / UFT / ITA / RUA / FTG / MYG	Shape: Square
Width (mm): 119  Width (in): 4 <sup>11</sup> / <sub>15</sub> Depth (mm): 132  Depth (in): 5 <sup>3</sup> / <sub>16</sub> Ceiling Thickness (mm): 10 / 12.5 / 15  Ceiling Thickness (in): 3/8 or 1/2 or 9/16  Min. Recessing Depth (in): 7 <sup>7</sup> / <sub>8</sub> Light Distribution: Adjustable / Downlight  Weight (kg): 0.544  Weight (lbs): 1.2  Fixture Finish: SSR / BKV / CWI / CRY / HAB / UFT / ITA / RUA / FTG / MYG	Length (mm): 119
Width (in): 4 $^{11}\!\!/_{16}$ Depth (mm): 132 Depth (in): 5 $^{3}\!\!/_{16}$ Ceiling Thickness (mm): 10 / 12.5 / 15 Ceiling Thickness (in): 3/8 or 1/2 or 9/16 Min. Recessing Depth (mm): 200 Min. Recessing Depth (in): 7 $^{7}\!\!/_{8}$ Light Distribution: Adjustable / Downlight Weight (kg): 0.544 Weight (lbs): 1.2 Fixture Finish: SSR / BKV / CWI / CRY / HAB / UFT / ITA / RUA / FTG / MYG	Length (in): 4 11/ <sub>16</sub>
Depth (mm): 132  Depth (in): 5 $\frac{3}{7}_{16}$ Ceiling Thickness (mm): 10 / 12.5 / 15  Ceiling Thickness (in): 3/8 or 1/2 or 9/16  Min. Recessing Depth (mm): 200  Min. Recessing Depth (in): 7 $\frac{7}{8}$ Light Distribution: Adjustable / Downlight  Weight (kg): 0.544  Weight (lbs): 1.2  Fixture Finish: SSR / BKV / CWI / CRY / HAB / UFT / ITA / RUA / FTG / MYG	Width (mm): 119
Depth (in): 5 $\frac{7}{16}$ Ceiling Thickness (mm): 10 / 12.5 / 15 Ceiling Thickness (in): 3/8 or 1/2 or 9/16 Min. Recessing Depth (mm): 200 Min. Recessing Depth (in): 7 $\frac{7}{6}$ Light Distribution: Adjustable / Downlight Weight (kg): 0.544 Weight (lbs): 1.2 Fixture Finish: SSR / BKV / CWI / CRY / HAB / UFT / ITA / RUA / FTG / MYG	Width (in): 4 11/16
Ceiling Thickness (mm): 10 / 12.5 / 15 Ceiling Thickness (in): 3/8 or 1/2 or 9/16 Min. Recessing Depth (mm): 200 Min. Recessing Depth (in): 7 ½ Light Distribution: Adjustable / Downlight Weight (kg): 0.544 Weight (lbs): 1.2 Fixture Finish: SSR / BKV / CWI / CRY / HAB / UFT / ITA / RUA / FTG / MYG	Depth (mm): 132
Ceiling Thickness (in): 3/8 or 1/2 or 9/16  Min. Recessing Depth (mm): 200  Min. Recessing Depth (in): 7 ½  Light Distribution: Adjustable / Downlight  Weight (kg): 0.544  Weight (lbs): 1.2  Fixture Finish: SSR / BKV / CWI / CRY / HAB / UFT / ITA / RUA / FTG / MYG	Depth (in): 5 <sup>3</sup> / <sub>16</sub>
Min. Recessing Depth (mm): 200 Min. Recessing Depth (in): 7 1/8 Light Distribution: Adjustable / Downlight Weight (kg): 0.544 Weight (lbs): 1.2 Fixture Finish: SSR / BKV / CWI / CRY / HAB / UFT / ITA / RUA / FTG / MYG	Ceiling Thickness (mm): 10 / 12.5 / 15
Min. Recessing Depth (in): 7 \( \frac{7}{8} \) Light Distribution: Adjustable / Downlight Weight (kg): 0.544 Weight (lbs): 1.2 Fixture Finish: SSR / BKV / CWI / CRY / HAB / UFT / ITA / RUA / FTG / MYG	Ceiling Thickness (in): 3/8 or 1/2 or 9/16
Light Distribution: Adjustable / Downlight Weight (kg): 0.544 Weight (lbs): 1.2 Fixture Finish: SSR / BKV / CWI / CRY / HAB / UFT / ITA / RUA / FTG / MYG	Min. Recessing Depth (mm): 200
Weight (kg): 0.544 Weight (lbs): 1.2 Fixture Finish: SSR / BKV / CWI / CRY / HAB / UFT / ITA / RUA / FTG / MYG	Min. Recessing Depth (in): 7 1/8
Weight (lbs): 1.2 Fixture Finish: SSR / BKV / CWI / CRY / HAB / UFT / ITA / RUA / FTG / MYG	Light Distribution: Adjustable / Downlight
Fixture Finish: SSR / BKV / CWI / CRY / HAB / UFT / ITA / RUA / FTG / MYG	Weight (kg): 0.544
	Weight (lbs): 1.2
	Fixture Finish: SSR / BKV / CWI / CRY / HAB / UFT / ITA / RUA / FTG / MYG LOD / PUS / FRO / FUP / KIA / POP / BLS / SPG / MEY / GOH / GUM / CHC /

#### **ELECTRICAL**

ELECTRICAL .
Lamp Type: LED (Zhaga Standard)
Input Wattage (W): 13.2 / 16.5
Total Output Wattage (W): 12 / 14
Dimming: Tri-Mode (Non-Dimming and Phase Dimming (120Vac only) and 0-10V Dimming)
Driver Included: No
Driver Location: Recessed Housing
Driver Type: Constant Current - Universal
Driver Class: Class 2
Housing: See components
Input Voltage (V): 120 - 277
Constant Current (MA): 350
LED

Number of LEDs: 1
Color Temperature (°K): 2700 / 3000

COM / ABZ / JAG / OBR / MOS / ROR Fixture Material: Aluminum Die Cast

Cut-out Measurements: 114mm / 4 1/2" x 114mm / 4 1/2"

/ 3500 / 4000 Max. Delivered Lumen (lm): 850 / 950 / 1019 / 1040

Nominal Lumen (lm): 960 / 1070 / 1156 / 1180 CRI: >90 CRI

Lamp Life (hrs): 50000

### OPTICAL

Reflector°: 10

Adjustability: Rotational 355°; Tilt 30°

#### **RATINGS AND CERTIFICATIONS**

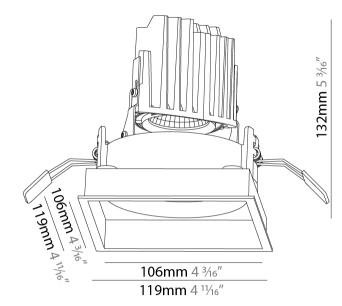
Certified By: Certified for North American Standards

IP rating: IP20

Zaneen Group Inc. © 2024, T 1800-388-3382, F 416-247-9319, www.zaneen.com

PROJECT	
ТҮРЕ	
SPECIFIER	
YTITNAUÇ	
DATE	















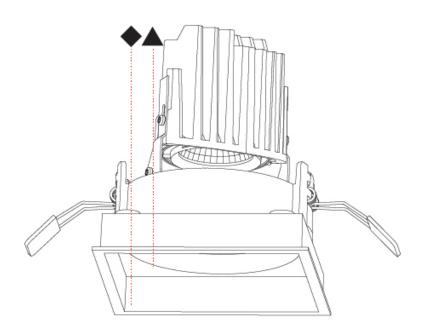




# **BIONIQ SQUARE ADJUSTABLE RECESSED**

A35359-

ТҮРЕ
SPECIFIER
QUANTITY
DATE







# **BIONIQ SQUARE ADJUSTABLE COMFORT**

**RECESSED** 

A35365-		-	-	-
base number	Color	Finishes	Finishes	Finishes
	Temperature	(Diamond)	(Triangle)	(Circle)

- 1.To build a product code in our configurator select the specify button on the base model # product page
- 2. To build a manual product code on this datasheet choose from the options listed below in blue font and add the suffix to the base model #

#### **GENERAL**

Series: Bioniq

Subseries: Bioniq Square Adjustable Comfort

Brand: Prolicht

Division: Architectural

Mounting Type: Recessed

Mounting Location: Ceiling

Subcategory: Downlight

**PHYSICAL** 

Shape: Square

Length (mm): 119

Length (in): 4 11/16

Width (mm): 119

Width (in): 4 11/16 Depth (mm): 132

Depth (in): 5 1/16

Ceiling Thickness (mm): 10 / 12.5 / 15

Ceiling Thickness (in): 3/8 or 1/2 or 9/16

Min. Recessing Depth (mm): 150

Min. Recessing Depth (in): 5 1/8

Light Distribution: Adjustable / Downlight

Weight (kg): 0.608

Weight (lbs): 1.34

Fixture Finish: SSR / BKV / CWI / CRY / HAB / UFT / ITA / RUA / FTG / MYG / LOD / PUS / FRO / FUP / KIA / POP / BLS / SPG / MEY / GOH / GUM / CHC / COM / ABZ / JAG / OBR / MOS / ROR

Fixture Material: Aluminum Die Cast

Cut-out Measurements: 114mm / 4 1/2" x 114mm / 4 1/2"

### **ELECTRICAL**

Lamp Type: LED (Zhaga Standard)

Input Wattage (W): 13.2 / 16.5

Total Output Wattage (W): 12 / 14

Dimming: Tri-Mode (Non-Dimming and Phase Dimming (120Vac only)

and 0-10V Dimming)

Driver Included: No

Driver Location: Recessed Housing

Driver Type: Constant Current - Universal

Driver Class: Class 2

Housing: See components

Input Voltage (V): 120 - 277

Constant Current (MA): 350

LED

Number of LEDs: 1

Color Temperature (°K): 2700 / 3000 / 3500 / 4000

Max. Delivered Lumen (lm): 850 / 950 / 1029 / 1050

Nominal Lumen (lm): 960 / 1070 / 1156 / 1180

CRI: >90 CRI

Lamp Life (hrs): 50000

OPTICAL

Reflector°: 14

Adjustability: Rotational 355°; Tilt 30°

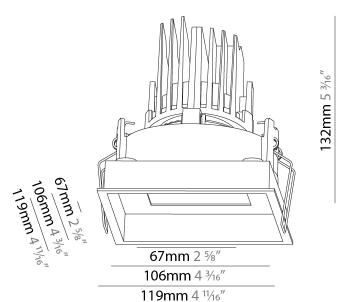
**RATINGS AND CERTIFICATIONS** 

Certified By: Certified for North American Standards

Zaneen Group Jac. © 2024, T 1800-388-3382, F 416-247-9319, www.zaneen.com

**PROJECT** TYPE SPECIFIER QUANTITY DATE

















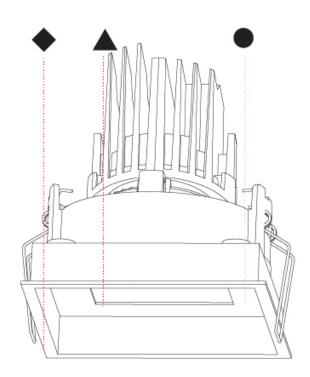


# **BIONIQ SQUARE ADJUSTABLE COMFORT**

**RECESSED** 

A35365-

PROJECT	
TYPE	_
SPECIFIER	_
QUANTITY	_
DATE	







# **BIONIQ**

COLOR FINISH CHART

PROJECT	
TYPE	
SPECIFIER	
QUANTITY	
DATE	

#### **Fixture Finish**



**Digital:** Not all screens are calibrated the same, and therefore, colors will appear differently between screens. **Physical:** When texture is involved, there will be variations in color, character and tone within a product series and between product families.

Gun Metal: No Gun Metal finish is alike. It combines a mixture of transparent and black color particles which ensures a highly individual effect and no luminaire being identical. Champagne Cream, Copper Mine, Ancient Bronze + Jazz Gold: These finishes have slight fading from specific powder coating production. Each luminaire will slightly vary.





# **BIONIQ**

# **LEGEND**

Т		_			special LED (upon request) RGR_RGRW_tunable
	floor-mounted	¥	pivotable	⊛	special LED (upon request) RGB, RGBW, tunable, gold+, meat+, art+, fashion+
7	wall and ceiling: recessed and surface mounted	S	rotating	0	warm dim / natural dimming LED
$\uparrow$	ceiling-mounted and wall-mounted	Œ	illuminate tilted	0	rechargeable battery powered
$\rightarrow$	wall-mounted	I	color of suspension cable	THESE	fixture with natural vivid LED (upon request)
Y	omni-directional light distribution	↓	length of suspension cable	CRI	color rendering index
	direct light distribution		reflector degree selection	<b>(K)</b>	color temperature
	direct/indirect light distribution	s s	super spot	(LM)	lumen (luminous flux)
Y	indirect light distribution	*	lens	₩ <u></u>	efficacy (lumens per watt)
	asymmetric light distribution	$\otimes$	lens pack	UGR	Unified Glare Rating (UGR) range from 5-40
X	aura light distribution	0	shine ring	*	marine grade (AISI 316 stainless steel)
R	round wall or ceiling cut-out	0	integrated shine ring with diffuser	3	walk on
7	square wall or ceiling cut-out		free individual colors 01-29	<b>②</b>	drive on
4	the supplied jig specifies the cutout dimensions	Ĉ	individual colors: 00 (free of charge), 01-25 (extra charge)	DSC	Dark Sky Compliance
<b>□+,</b> +	minimum distance (meters) lamp - object	<b>•</b>	luminaire part to be colored (F1)	Ġ	Americans with Disabilities Act (less than 4" off the wall located between 27"-84" from floor)
$\hat{\pm}$	recessed depth	lack	luminaire part to be colored (F2)		lamp protected against explosion
<b></b>	ceiling thickness in mm		luminaire part to be colored (F3)		blown glass using traditional methods by master glass blower
1	ceiling thickness selection		luminaire part to be colored (F4)	<b>♦</b> ®	acoustic material
	dimmable DP (phase), DV (0-10V), DD (dali), DS (step-dim)	•	luminaire part to be colored (F5)		protection class I, protection insulation
<b>₹</b>	included or excluded LED driver/transformer/ control gear	•	color of 3-circuit adaptor		protection class II, protection insulation
8	separately switchable	$\odot$	indirect diffuser	. <b>(1)</b>	ETL Certified to UL and CSA Standards
<b>9</b>	sensor	O	direct diffuser	։ (Մ) ու	UL Certified to UL and CSA Standards
	remote control	1	ball-proof (upon request)	<b>(1)</b>	CSA Certified to UL and CSA Standards
9	available upon request	0	accessory	<b>(Z</b> )	Certified for North American Standards

#### **IP RATING**

IP20	protected against ingress of solid bodies greater than 12.5mm (finger)
IP33	protected against ingress of solid bodies greater than 2.5mm protected against sprays of water up to 60 degrees from the vertical (rain)
IP40	protected against ingress of solid bodies greater than 1mm (wire) no protection against the ingress of moisture
IP43	protected against ingress of solid bodies greater than 1mm (wire) protected against sprays of water up to 60 degrees from the vertical (rain)
IP44	protected against ingress of solid bodies greater than 1mm (wire) protected against water splashed from all directions
IP54	protected against limited ingress of dust (wet rooms/covered outdoor areas) protected against water splashed from all directions
IP65	protected against ingress of dust protected against jets of water
IP66	protected against ingress of dust protected against powerful jets of water or heavy seas
IP67	protected against ingress of dust protected against immersion of water between 15cm - 1m for 30 minutes
IP68	protected against ingress of dust protected against immersion of water under pressure for long periods

#### **IK RATING**

above the surface)

	anaphotic (in the College of the Col
IK02	protected against 0.2 joules impact (equivalent to 0.25kg mass dropped from 80mm above the surface)
ІКОЗ	protected against 0.35 joules impact (equivalent to 0.25kg mass dropped from 140mm above the surface)
IK04	protected against 0.5 joules impact (equivalent to 0.25kg mass dropped from 200mm above the surface)
IK05	protected against 0.7 joules impact (equivalent to 0.25kg mass dropped from 280mm above the surface)
IK06	protected against 1 joules impact (equivalent to 0.25kg mass dropped from 400mm above the surface)
IK07	protected against 2 joules impact (equivalent to 0.5kg mass dropped from 400mm above the surface) $$
IKOB	protected against 5 joules impact (equivalent to 1.7kg mass dropped from 300mm above the surface) $$
IK09	protected against 10 joules impact (equivalent to 5.0kg mass dropped from 200mm above the surface)

protected against 20 joules impact (equivalent to 5.0kg mass dropped from 400mm above the surface)

protected against 0.14 joules impact (equivalent to 0.25kg mass dropped from 56mm